



# Robotic Tool Change



Automated Sample Preparation The possibilities are endless the limit is your imagination



PAL RTC xtended x-axis with Park Station, Tray Holder, Vortex Mixer, Standard Wash Module, Agitator and SPME Fiber Conditioning Module

## Content

Key Features	4 - 5
Park Station & Tools	6
Syringes	7
Modules	8- 11
Instrument Setup	12
PAL Sample Control	13
Specifications	14



PAL RTC standard x-axis with Park Station, Peltier Stack 6DW, Fast Wash Module and four Valve Modules.



Prep and Load Platform

### Fully Automated Prep and Load Systems

The PAL RTC with **R**obotic **T**ool **C**hange is the logical (r)evolution of the successful PAL product line. Sample prep prior to Chromatography is no longer the bottleneck – Automate your sample preparation and sample injection - all in the PAL RTC.

The new PAL RTC is a robotic platform for efficient automated sample preparation steps. With the robotic tool change the PAL RTC increases productivity and widens the application range by using up to six different syringe types even in single cycle. The autosampler changes between Liquid Injection, Headspace and SPME methods within one sample list and without the need of manual operationin less than 30 seconds. The optional Vortex Mixer and different syringe volumes are the door opener to automate your sample preparation steps.

Liquid-liquid-extraction, derivatisations, standard addition and dilution by hand is no longer required – with the PAL RTC you choose the right tool for your needs.

The PAL RTC is controlled by the unique PAL Sample Control software. It is applicable with more than ten major CDS and MS-Data Systems.

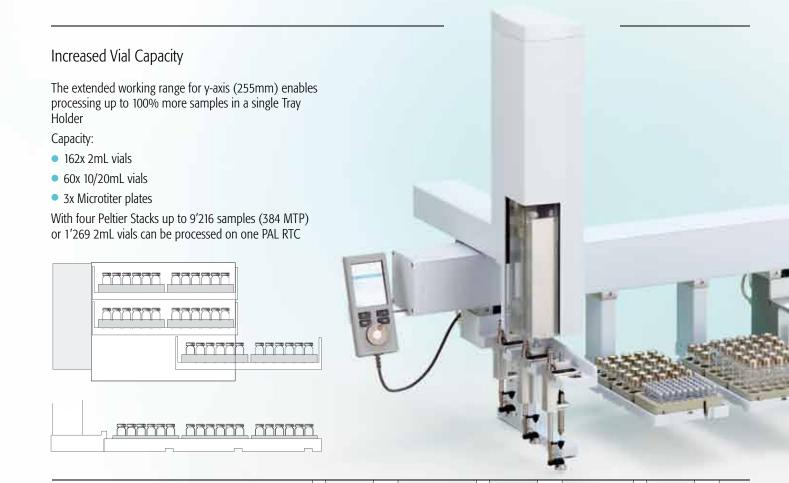
The possibilities are endless – the limit is your imagination.

#### **Key Features**

- Unprecedented precision and repeatability
- Analytical flexibility with one instrument
- 24/7 fully unattended operation
- Robotic change between Liquid, Headspace and SPME Methods
- For sample preprarations with need for different syringe sizes during dilution, derivatisation and injection.
- Use of multiple SPME fibers for method development
- Highly variable volume range for injection by the use of different syringes

Precise and repeatable sample prep steps provided by the robotic tool change are:

- Sequential dilution
- Calibration dilution
- Standard addition
- Derivatisations

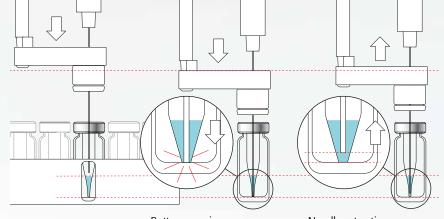


# The vial bottom sensing allows reliable aspirations of small sample volumes even out of a few microliter samples.

**Bottom Sensing** 

Definable needle retraction distance

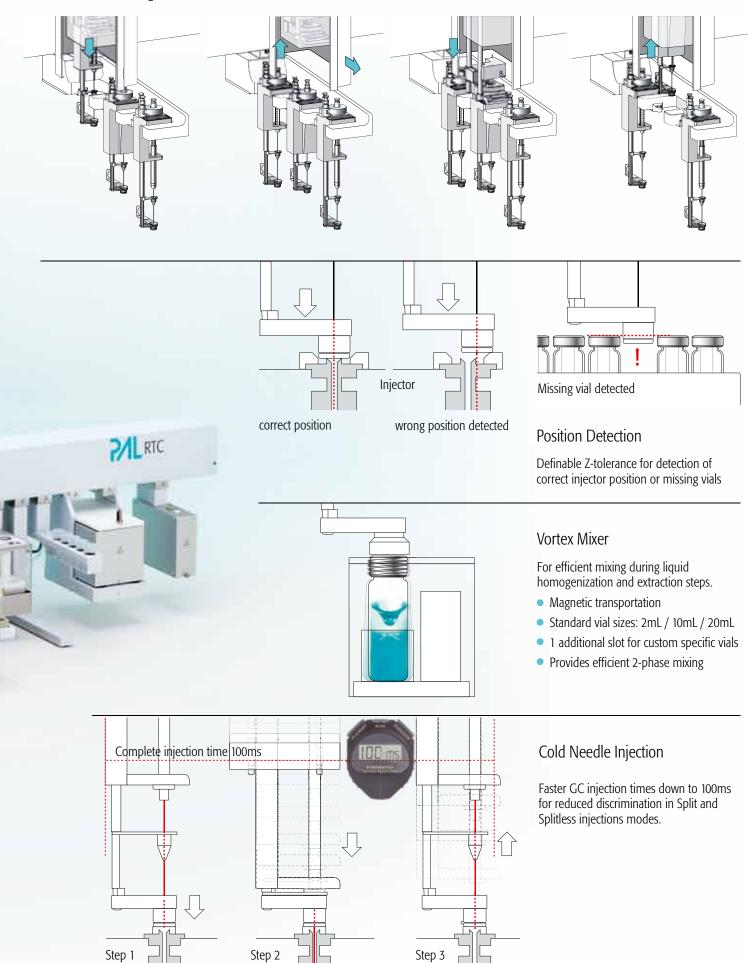
Example: Inject up to 3x 1 µL out of only 5µL total sample volume



Bottom sensing

Needle retraction

#### Robotic Tool Change




#### Park Station & Tools

#### Park Station

The unique Park Station allows a robotic tool change (syringes with different volumes or different tool types) for advanced sample preparation, liquid handling (dilutions), derivatization steps or any other time consuming repetitive step. The additional versatility in combination with the increased volume range are significant benefits and allow the definition of flexible tailor-made automation processes.

- Park Station for up to three injection tools
- Installation of up to 2 Park Stations on one PAL RTC
- Process safety by tool recognition and position control
- Designed for automated screening using different fibers with multiple tools



Park Station with Liquid, SPME and Headspace tools

#### Liquid Syringe Tool

- Supports 57mm or 85mm Syringe needle lengths
- Syringes available: 1.2μL / 5μL / 10μL / 100v/ 250μL / 500μL /  $1'000\mu L / 10'000\mu L$

#### Headspace Tool

- Three different syringe volumes available:  $1'000\mu$ L /  $2'500\mu$ L /  $5'000\mu$ L
- Syringe temp 40°C up to 150°C in 1°C steps
- Syringe flush with inert gas flow through X-Y-Z rail
- Magnetic vial transport for 2mL, 10mL and 20mL vials

#### **SPME Tool**

- SPME Fiber Conditioning Module (separate module)
- New SPME holder for increased fiber protection
- Compatible with a variety of SPME fibers
- Easy fiber exchange by hand
- For 10mm or 20mm fiber length



Liquid Syringe Tool (LS Tool)

Headspace Tool (HS Tool)

SPME Tool

# Syringes





Point Styles

AS / conical

3 / LC

5 / sideport

Desc	ription	Volume	Diameter	Needle Length	Gauge	Point Style	Bottom Sense
D7/57 Tool		1.2µL - 100µL	D7	57			
GC	liquid syringe	1.2µL	7mm	57mm	23P	AS / conical	no
GC	liquid syringe	1.2µL	7mm	57mm	26P	AS / conical	no
GC	liquid syringe	5μL	7mm	57mm	23s	AS / conical	possible
GC	liquid syringe	 5μL	7mm	57mm	26s	AS / conical	possible
LC	gastight syringe	10μL	7mm	57mm	22s	3 / LC	possible
GC	liquid syringe	10μL	7mm	57mm	23s	AS / conical	possible
GC	gastight syringe	10μL	7mm	57mm	23s	AS / conical	possible
GC	liquid syringe	10μL	7mm	57mm	26s	AS / conical	possible
GC	gastight syringe	10μL	7mm	57mm	26s	AS / conical	possible
LC	X-type syringe	25μL	7mm	57mm	22s	3 / LC	possible
GC	gastight syringe	25μL	7mm	57mm	23s	AS / conical	possible
GC	gastight syringe	25μL	7mm	57mm	26s	AS / conical	possible
LC	X-type syringe	100μL	7mm	57mm	22	3 / LC	possible
GC	gastight syringe	100μL	7mm	57mm	23	5 / sideport	possible
LC	X-type syringe	100μL	7mm	57mm	22s	3 / LC	possible
GC	gastight syringe	100μL	7mm	57mm	23s	AS / conical	possible
GC	gastight syringe	100µL	7mm	57mm	26s	AS / conical	possible
D8/5	7 Tool	250μL - 1′000μL	D8	57			
LC	gastight syringe	250µL	8mm	57mm	22	3 / LC	possible
GC	gastight syringe	250μL	8mm	57mm	23	5 / sideport	possible
GC	gastight syringe	250μL	8mm	57mm	26	AS / conical	possible
LC	gastight syringe	500μL	8mm	57mm	22	3 / LC	possible
GC	gastight syringe	500μL	8mm	57mm	23	5 / sideport	possible
GC	gastight syringe	500μL	8mm	57mm	26	AS / conical	possible
LC	gastight syringe	1′000μL	8mm	57mm	22	3 / LC	possible
GC	gastight syringe	1′000μL	8mm	57mm	23	5 / sideport	possible
GC	gastight syringe	1′000µL	8mm	57mm	23	AS / conical	possible
	57 Tool	10′000μL	D18	57			
GC/L	C gastight syringe	10′000μL	18mm	57mm	19	3 / LC	possible
D7/85 Tool		1.2µL - 100µL	D7	85			
GC	liquid syringe	1.2µL	7mm	85mm	23P	AS / conical	no
GC	liquid syringe	1.2µL	7mm	85mm	26P	AS / conical	no
GC	liquid syringe	5μL	7mm	85mm	26s	AS / conical	no
GC	liquid syringe	10μL	7mm	85mm	23s	AS / conical	possible
GC	gastight syringe	10μL	7mm	85mm	23s	AS / conical	possible
GC	liquid syringe	10μL	7mm	85mm	26s	AS / conical	no
GC	gastight syringe	10μL	7mm	85mm	26s	AS / conical	no
GC	gastight syringe	25μL	7mm	85mm	23s	AS / conical	no
GC	gastight syringe	25μL	7mm	85mm	26s	AS / conical	no
GC	gastight syringe	100μL	7mm	85mm	23	5 / sideport	possible
GC	gastight syringe	100µL	7mm	85mm	26s	AS / conical	no
	5 Tool	250μL - 1′000μL	D8	85			
GC	gastight syringe	250μL	8mm	85mm	23	5 / sideport	possible
GC	gastight syringe	250μL	8mm	85mm	26	AS / conical	no
GC	gastight syringe	500μL	8mm	85mm	23	5 / sideport	possible
GC	gastight syringe	500μL	8mm	85mm	26	AS / conical	no
GC	gastight syringe	1′000µL	8mm	85mm	23	AS / conical	possible
HS To		1′000μL - 5′000μL		65			
GC	gastight syringe	1′000μL		65mm	23	5 / sideport	possible
GC	gastight syringe	2′500µL		65mm	23	5 / sideport	possible
GC	gastight syringe	5′000μL		65mm	23	5 / sideport	possible

#### Vortex Mixer Module

Enables efficient mixing for liquid homogenization and extraction steps.

- Magnetic transportation
- Standard vial sizes: 2mL / 10mL / 20mL
- 1 additional slot for custom specific vials
- Provides efficient 2-phase mixing




Vortex Mixer showing fully automated Liquid / Liquid Extraction Process

#### Agitator Module

For the incubation and agitation of samples.

- 6 positions for 20mL vials




Agitator

# • Temperature range 40-200°C Agitation speed 250-750rpm Optional adapters for 2mL or 10mL vials

SPME Fiber Conditioning Module

For the conditioning of SPME fibers prior to sample collection.

- Temperature range up to 350°C
- Purge gas connection for more efficiency
- Additional port for a replacement fiber



SPME Fiber Conditioning Module

#### Valve Drive Module

Universal Valve Drive for all applications like sample injection, column switching for online LC-LC/MS or online SPE-LC/MS, Multiplexing, column selection and many more.

- Valve Drive supports VICI/Valco and Rheodyne valve types
- Injection port bottom sensing: no more teaching of the needle penetration in injector
- Constant Force Technology to reduce dead volume during injection process
- UHPLC/HPLC: up to 50% faster switching times for optimum system performance and prolonged column life time
- Stackable design to reduce the space demand and allow any flexible configuration
- Huge flexibility to arrange multiple valve solutions
- Fast Wash Module is also stackable below a Valve Drive



- Cleans syringes of all gauges (Gauge 19 to 26)
- Integrated pumps for active wash solvent delivery
- Supports two different wash solvents (aqueous and organic)
- Reduce wash solvent consumption by automatic flow adjustments
- Stackable with Valve Drives to minimize required working space



Three Injection Valves and one selector valve. Staggered injection configuration reduces space required on the RTC x-rail



Fast Wash Moduke

#### Tray Holder Module

For the precise positioning of racks or plates:

#### Capacity:

- 3x MTP 4-384
- 3x DW 6-96
- 3x VT12, VT15, VT54 or VT70
- 1x Rack R60
- Combination of MTP, DW and VT racks possible

#### Peltier Stack 2DW Module

For the storage of two racks or plates under defined temperature conditions between 4°C and 40°C. Offers the use of standard transparent vials even with light sensitive compounds.

#### Capacity:

- 2x MTP 4-384
- 2x DW
- 2x VT15 (only 10mL vials)
- 2x VT54 or VT70

#### Peltier Stack 6DW Module

For the storage of six racks or plates under defined temperature conditions between 4°C and 40°C. Offers the use of standard transparent vials even with light sensitive compounds.

#### Capacity:

- 6x MTP
- 6x DW
- 6x VT15 (only 10 mL vials
- 6x VT54 or VT 70
- Combinations possible

#### Racks

For precise positioning of standard vials:

- VT12: 12x 40mL vials
- VT15: 15x 10 or 20mL vials
- VT54: 54x 2mL vials
- VT70: 70x 1mL vials
- R60: 60x 10 or 20 mL vials



Tray Holder



Peltier Stack 2DW

Peltier Stack 6DW



Racks: VT70, VT54, VT15, VT12 and R60

#### Standard Wash Module

Wash Module for low volume injections:

- 4x 10mL wash solvent vials
- 1x 10mL waste vial
- Optional Waste Port Adapter to connect a tube to a waste bottle



Standard Wash Module

#### Large Wash Module

Wash Module for large volume injections:

- 2x 100mL solvent vials
- Waste port with tubing olive to connect waste bottle

#### Solvent Module

For large solvent demands, e.g. to prepare Dilution rows:

3x 100mL solvent volume



Large Wash Module

Solvent Module

#### Barcode Reader Module

This unique Barcode Reader allows the PAL RTC Autosampler to read the barcode labels on 2mL, 10mL and 20mL vials regardless of the orientation on the vials. Therefore it ensures highest process safety and traceability.

- Barcode Reader for horizontal barcode lines on vials
- Barcode Reader with two scan modules allows identification on vials in any orientation
- Standard vial sizes: 2mL / 10mL / 20mL



Barcode Reader

#### Instrument Setup

The instrument setup and all configurations can be done either by the Handheld Terminal or the PC Terminal software.

#### **Terminal**

The PAL Terminal controller is the ideal solution for displaying the instrument status, facilitating setup and maintance right in front of the Autosampler.

- Status control and direct access
- User friendly operation with multiple user levels
- Each user level allows to access to its own discarde and sections of the software
- Guided teaching wizards for Tools and Modules



Terminal

#### PC Terminal software

The virtual Terminal is ideal to check the status of the PAL RTC from any computer connected to the local area network.

The communication via 'PALbus' increases the flexibility to add active Modules and to control the modules in a bidirectional manner. A self-detection mode simplifies the addition of a Module to the System configuration. The bidirectional communication allows the control of the module at any given time or position. Data stored in a log-file not only gives the user a high degree of security but also facilitates the tractabilty of cycle performance, providing easy access to essential information which may be requested by inspection authorities.



PC Terminal software

#### PAL Sample Control

#### Intelligent Automation for Sample Preparation

PAL Sample Control is the control software for efficiently automating any sample preparation steps with the PAL RTC robot systems and will be delivered withevery system.

Numerous interfaces, for example to Xcalibur, ChemStation, Analyst and MassHunter, guarantee integration into existing chromatograpy data systems (CDS). The software exchanges data with other systems and controls all of the processes. Based on intelligent time management the software considerably increases the throughput of the analytical systems.

While the analysis is running the next sample preparation is already taking place. The software truly simplifies sample prep by making many of the tasks such as the creation of methods or sample lists very easy.



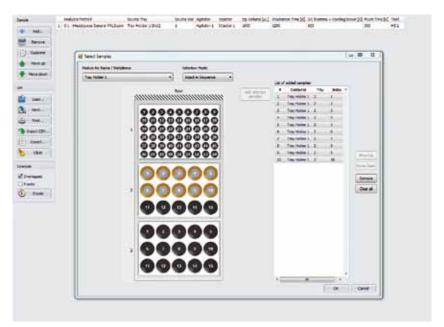
After submitting the sample list the software automatically calculates the optimized schedule for run times. The result of this calculation will be shown graphically. The actual status will always be displayed either as a graph or in a table. By clicking on "Start" the first of the calculated schedules will be started. Further schedules will be started when the previous one is finished. Priority samples can be added at any point in time during the run.

#### Method Editor

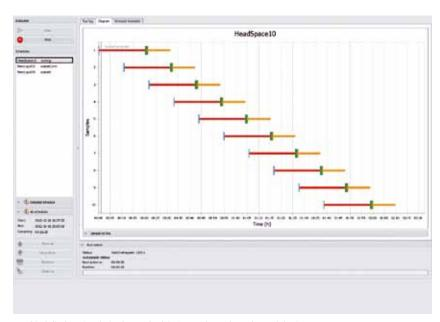
Applicable with more than ten CDS, methods can be prepared in straightforward simple way by using prepared tasks. The sample list can be created with methods in a flexible but still simple way. Subsequently it can be passed on to the analytical systems. Applicable with most common CDS systems.

#### Supported CDS and MS-Data Systems

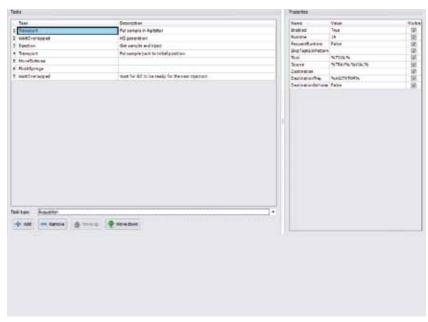
- Analyst
- ChemStation
- Chromcard
- ChromPerfect
- ChromQuest
- Empower 2
- EZChrom
- MassHunter for GCMS
- OuanLab
- Xcalibur
- Clarity



Create sample lists easy with the Sample Selector



Graphical display of optimized run schedule for overlapped Headspace injection




Create methods by using prepared tasks

Specifications					
Specifications					
	PAL RTC standard x-axis length	PAL RTC xtended x-axis length			
Working Space	Width: 735mm (28.9 inches) Depth: 255mm (10.0 inches) Height: 419mm (16.5 inches)	Width: 1090mm (43.0 inches) Depth: 255mm (10.0 inches) Height: 419mm (16.5 inches)			
Instrument dimensions	Width: 850mm (33.5 inches) Depth: 503mm (19.8 inches) Height: 547mm (21.5 inches)	Width: 1205mm (47.5 inches) Depth: 503mm (19.8 inches) Height: 547mm (21.5 inches)			
Sample Capacity	4 Tray Holders Up to 840 1mL vials 648 2mL vials 240 10/20mL vials 18 MT/DW plates	6 Tray Holders Up to 1260 1mL vials 972 2mL vials 360 10/20mL vials 24 MT/DW plates			
Sample Capacity Thermostatted	2 Peltier Stacks Up to 840 1mL vials 648 2mL vials 180 10/20mL vials 12 MT/DW plates	4 Peltier Stacks Up to 1680 1mL vials 1296 2mL vials 360 10/20mL vials 24 MT/DW plates			
Available Modules					
Vortex Mixer Module	Yes	Yes			
Agitator Module	Yes	Yes			
Valve Drive Module	Yes	Yes			
Barcode Reader Module	Yes	Yes			
Peltier Stack 2DW Module	Yes	Yes			
Peltier Stack 6DW Module	Yes	Yes			
Fast Wash Module	Yes	Yes			
Standard Wash Module	Yes	Yes			
Large Wash Module	Yes	Yes			
Solvent Module	Yes	Yes			
SPME Fiber Conditioning Module	Yes	Yes			
MHE Module	Yes	Yes			
Supported Injection Techniques					
Tool					
Liquid Injection	Yes	Yes			
Headspace Injection	Yes	Yes			
CDLIE					
SPME	Yes	Yes			

Part No. PAL Broch-RTC Systems-2012 | Rev 2.0 – December 2012

- Robotic Tool Change
- Higher productivity and wider application range
- Automated sample prep prior to injection
- Up to 100% more vial capacity at same x-rail width
- Unprecedented precision and repeatability
- Ultimate flexibility
- Unique PAL Sample Control software





#### www.paisystem.com

Visit our homepage to learn more about the PAL RTC and its unique features or contact your local PAL System distributor.